

DEPARTMENT OF THE NAVY NAVY EXPERIMENTAL DIVING UNIT PANAMA CITY, FLORIDA 32407-5001

IN REPLY REFER TO:

NAVY EXPERIMENTAL DIVING UNIT

REPORT NO. 3-86

UNMANNED EVALUATION OF FIVE CARBON DIOXIDE ABSORBENTS WHICH WERE FROZEN PRIOR TO USE WITH THE DRAEGER LAR V UBA

CLARK G. PRESSWOOD

DECEMBER 1986

DISTRIBUTION STATEMENT A: Approved for public release; distribution is unlimited.

Submitted:

C.G. PRESSWOOD LT, USN SPECWAR Projects Officer Reviewed:

Approved:

J.D.M. HAMILTON CAPT, USN

Commanding Officer

R.T. MACHASICK LCDR, USN Operations/Projects Officer

A feliwarth

H.J.C. SCHWARTZ CDR, MC, USN Senior Medical Officer

J.C. DEVLIN LCDR, USN Executive Officer

١

REPORT DOCUMENTATIO	N PAGE	READ INSTRUCTIONS		
REPORT DOCUMENTATIO	the second se	BEFORE COMPLETING FORM 3. RECIPIENT'S CATALOG NUMBER		
NEDU Report 3-86	2. GOVT ACCESSION NO.	S. REGISTENT S CATALOG RUMBER		
. TITLE (and Subtitle)		5. TYPE OF REPORT & PERIOD COVERED		
Unmanned Evaluation of Five Car	hon Diorido	harris and see a		
Absorbents Which Were Frozen Pr		Test Report		
the Draeger LAR V UBA	TOT TO USE WITH	6. PERFORMING ORG. REPORT NUMBER NEDU Report 3-86		
- AUTHOR(+)	There early in the	8. CONTRACT OR GRANT NUMBER(#)		
Clark G. PRESSWOOD	and the street of the state			
PERFORMING ORGANIZATION NAME AND ADDR	ESS	10. PROGRAM ELEMENT, PROJECT, TASK AREA & WORK UNIT NUMBERS		
Navy Experimental Diving Unit Panama City, Florida 32407-500	Anna and here to	AREA & WORK UNIT NUMBERS		
1. CONTROLLING OFFICE NAME AND ADDRESS		12. REPORT DATE		
Navy Experimental Diving Unit		December 1986		
Panama City, Florida 32407-500	1	13. NUMBER OF PAGES		
		45		
14. MONITORING AGENCY NAME & ADDRESS(11 dif	ferent from Controlling Office)	15. SECURITY CLASS. (of this report)		
		Unclassified		
		15a. DECLASSIFICATION/DOWNGRADING SCHEDULE		
10	inlimited.			
		m Report)		
17. DISTRIBUTION STATEMENT (of the obstract ont		m Report)		
		m Report)		
		m Report)		
		m Report)		
17. DISTRIBUTION STATEMENT (of the obstract ont		m Report)		
17. DISTRIBUTION STATEMENT (of the obstract ont		m Report)		
17. DISTRIBUTION STATEMENT (of the obstract ont		m Report)		
17. DISTRIBUTION STATEMENT (of the obstract ont	ered in Block 20, 11 different fro			
17. DISTRIBUTION STATEMENT (of the obstract ont	ered in Block 20, 11 different fro			
<ol> <li>DISTRIBUTION STATEMENT (of the ebetrect ent</li> <li>SUPPLEMENTARY NOTES</li> <li>KEY WORDS (Continue on reverse elde if necessa breathing machine canister duration</li> </ol>	ered in Block 20, if different fro wry and identify by block number)	HP SODASORB Draeger LAR V UBA		
17. DISTRIBUTION STATEMENT (of the obstract ont 18. SUPPLEMENTARY NOTES 19. KEY WORDS (Continue on reverse side if necessa breathing machine	ered in Block 20, if different fro wy and identify by block number, frozen AGASORB DIVEASORB	HP SODASORB Draeger LAR V UBA NAVSEA TA 82-15		
<ul> <li>17. DISTRIBUTION STATEMENT (of the obstract ont</li> <li>18. SUPPLEMENTARY NOTES</li> <li>19. KEY WORDS (Continue on reverse side if necessar breathing machine canister duration carbon dioxide absorbent oxygen</li> </ul>	ered in Block 20, if different fro wy and identify by block number) frozen AGASORB DIVEASORB DRAEGERSORB	HP SODASORB Draeger LAR V UBA NAVSEA TA 82-15		
<ul> <li>DISTRIBUTION STATEMENT (of the obstract ont</li> <li>SUPPLEMENTARY NOTES</li> <li>KEY WORDS (Continue on reverse side if necessaries breathing machine canister duration carbon dioxide absorbent oxygen underwater breathing apparatus</li> </ul>	ered in Block 20, if different fro wy and identify by block number) frozen AGASORB DIVEASORB DRAEGERSORB (UBA) PROTOSORB	HP SODASORB Draeger LAR V UBA NAVSEA TA 82-15 NEDU Test Plan 83-22		
<ol> <li>DISTRIBUTION STATEMENT (of the abstract ont</li> <li>SUPPLEMENTARY NOTES</li> <li>KEY WORDS (Continue on reverse eide if necessa breathing machine canister duration carbon dioxide absorbent oxygen underwater breathing apparatus</li> </ol>	ered in Block 20, if different fro ury and identify by block number) frozen AGASORB DIVEASORB DRAEGERSORB (UBA) PROTOSORB ry and identify by block number)	HP SODASORB Draeger LAR V UBA NAVSEA TA 82-15 NEDU Test Plan 83-22		
<ol> <li>DISTRIBUTION STATEMENT (of the abstract ont</li> <li>SUPPLEMENTARY NOTES</li> <li>KEY WORDS (Continue on reverse side if necessar breathing machine canister duration carbon dioxide absorbent oxygen underwater breathing apparatus</li> <li>ABSTRACT (Continue on reverse side if necessar Five commercially available evaluated using the Draeger LA</li> </ol>	ered in Block 20, if different fro ury and identify by block number) frozen AGASORB DIVEASORB DRAEGERSORB (UBA) PROTOSORB ry and identify by block number) ole carbon dioxide AR V Underwater Brea	HP SODASORB Draeger LAR V UBA NAVSEA TA 82-15 NEDU Test Plan 83-22 (CO <sub>2</sub> ) absorbents were athing Apparatus (UBA)		
<ol> <li>DISTRIBUTION STATEMENT (of the abstract ont</li> <li>SUPPLEMENTARY NOTES</li> <li>SUPPLEMENTARY NOTES</li> <li>KEY WORDS (Continue on reverse eide if necessar breathing machine canister duration carbon dioxide absorbent oxygen underwater breathing apparatus</li> <li>ABSTRACT (Continue on reverse eide if necessar Five commercially available evaluated using the Draeger LA in the unmanned mode by the Na</li> </ol>	ered in Block 20, if different fro wy and identify by block number) frozen AGASORB DIVEASORB DIVEASORB DRAEGERSORB (UBA) PROTOSORB ry and identify by block number) ole carbon dioxide AR V Underwater Bready avy Experimental Dir	HP SODASORB Draeger LAR V UBA NAVSEA TA 82-15 3 NEDU Test Plan 83-22 (CO <sub>2</sub> ) absorbents were athing Apparatus (UBA) ving Unit in accordance		
<ol> <li>DISTRIBUTION STATEMENT (of the ebetrect ent</li> <li>SUPPLEMENTARY NOTES</li> <li>SUPPLEMENTARY NOTES</li> <li>KEY WORDS (Continue on reverse side if necessar breathing machine canister duration carbon dioxide absorbent oxygen underwater breathing apparatus</li> <li>ABSTRACT (Continue on reverse side if necessar Five commercially available evaluated using the Draeger LA in the unmanned mode by the National States (States)</li> </ol>	ered in Block 20, if different fro my and identify by block number; frozen AGASORB DIVEASORB DRAEGERSORB (UBA) PROTOSORB ry and identify by block number; ole carbon dioxide AR V Underwater Brea avy Experimental Div 2-15. The purpose	HP SODASORB Draeger LAR V UBA NAVSEA TA 82-15 3 NEDU Test Plan 83-22 (CO <sub>2</sub> ) absorbents were athing Apparatus (UBA) ving Unit in accordance of the task was to		
<ul> <li>17. DISTRIBUTION STATEMENT (of the ebetract entities)</li> <li>18. SUPPLEMENTARY NOTES</li> <li>19. KEY WORDS (Continue on reverse side if necessaries)</li> <li>19. KEY WORDS (Continue on reverse side if necessaries)</li> <li>19. KEY WORDS (Continue on reverse side if necessaries)</li> <li>19. KEY WORDS (Continue on reverse side if necessaries)</li> <li>19. KEY WORDS (Continue on reverse side if necessaries)</li> <li>19. KEY WORDS (Continue on reverse side if necessaries)</li> <li>19. KEY WORDS (Continue on reverse side if necessaries)</li> <li>19. KEY WORDS (Continue on reverse side if necessaries)</li> <li>19. KEY WORDS (Continue on reverse side if necessaries)</li> <li>19. KEY WORDS (Continue on reverse side if necessaries)</li> <li>10. ABSTRACT (Continue on reverse side if necessaries)</li> <li>10. ABSTRACT (Continue on reverse side if necessaries)</li> <li>10. ABSTRACT (Continue on reverse side if necessaries)</li> <li>11. ABSTRACT (Continue on reverse side if necessaries)</li> <li>12. ABSTRACT (Continue on reverse side if necessaries)</li> <li>13. ABSTRACT (Continue on reverse side if necessaries)</li> <li>14. ABSTRACT (Continue on reverse side if necessaries)</li> <li>15. ABSTRACT (Continue on reverse side if necessaries)</li> <li>16. ABSTRACT (Continue on reverse side if necessaries)</li> <li>17. ABSTRACT (Continue on reverse side if necessaries)</li> <li>18. ABSTRACT (Continue on reverse side if necessaries)</li> <li>19. ABSTRACT (Continue on reverse side if necessaries)</li> <li>10. ABSTRACT (Continue on reverse side if necessaries)</li> <li>11. ABSTRACT (Continue on reverse side if necessaries)</li> <li>12. ABSTRACT (Continue on reverse side if necessaries)</li> <li>13. ABSTRACT (Continue on reverse side if necessaries)</li> <li>14. ABSTRAC</li></ul>	ered in Block 20, if different fro my and identify by block number) frozen AGASORB DIVEASORB DRAEGERSORB (UBA) PROTOSORB ry and identify by block number) ole carbon dioxide AR V Underwater Bread avy Experimental Dir 2-15. The purpose 02 absorbents which	HP SODASORB Draeger LAR V UBA NAVSEA TA 82-15 3 NEDU Test Plan 83-22 (CO <sub>2</sub> ) absorbents were athing Apparatus (UBA) ving Unit in accordance of the task was to had been subjected to		
<ol> <li>DISTRIBUTION STATEMENT (of the obstract ont)</li> <li>SUPPLEMENTARY NOTES</li> <li>SUPPLEMENTARY NOTES</li> <li>KEY WORDS (Continue on reverse side if necessar breathing machine canister duration carbon dioxide absorbent oxygen underwater breathing apparatus</li> <li>ABSTRACT (Continue on reverse side if necessar Five commercially available evaluated using the Draeger LA in the unmanned mode by the Nation with NAVSEA Task Assignment 82 provide performance data on CO low temperatures prior to use</li> </ol>	ered in Block 20, if different fro ury and identify by block number) frozen AGASORB DIVEASORB DIVEASORB DRAEGERSORB (UBA) PROTOSORB ry and identify by block number) ole carbon dioxide AR V Underwater Bread avy Experimental Div 2-15. The purpose of 02 absorbents which to determine which	HP SODASORB Draeger LAR V UBA NAVSEA TA 82-15 NEDU Test Plan 83-22 (CO <sub>2</sub> ) absorbents were athing Apparatus (UBA) ving Unit in accordance of the task was to had been subjected to absorbents could be		
<ol> <li>DISTRIBUTION STATEMENT (of the obstract ont</li> <li>SUPPLEMENTARY NOTES</li> <li>SUPPLEMENTARY NOTES</li> <li>KEY WORDS (Continue on reverse side if necessar breathing machine canister duration carbon dioxide absorbent oxygen underwater breathing apparatus</li> <li>ABSTRACT (Continue on reverse side if necessar Five commercially available evaluated using the Draeger LA in the unmanned mode by the Na with NAVSEA Task Assignment 82 provide performance data on CC low temperatures prior to use safely utilized by military dis</li> </ol>	ered in Block 20, if different fro ury and identify by block number) frozen AGASORB DIVEASORB DIVEASORB DRAEGERSORB (UBA) PROTOSORB ry and identify by block number) ole carbon dioxide AR V Underwater Bread avy Experimental Div 2-15. The purpose of 02 absorbents which to determine which	HP SODASORB Draeger LAR V UBA NAVSEA TA 82-15 NEDU Test Plan 83-22 (CO <sub>2</sub> ) absorbents were athing Apparatus (UBA) ving Unit in accordance of the task was to had been subjected to absorbents could be		
<ol> <li>DISTRIBUTION STATEMENT (of the observect ont)</li> <li>SUPPLEMENTARY NOTES</li> <li>SUPPLEMENTARY NOTES</li> <li>KEY WORDS (Continue on reverse side if necessar breathing machine canister duration carbon dioxide absorbent oxygen underwater breathing apparatus</li> <li>ABSTRACT (Continue on reverse side if necessar Five commercially available evaluated using the Draeger LA in the unmanned mode by the Nation with NAVSEA Task Assignment 82 provide performance data on CO low temperatures prior to use</li> </ol>	ered in Block 20, if different fro ury and identify by block number) frozen AGASORB DIVEASORB DIVEASORB DRAEGERSORB (UBA) PROTOSORB ry and identify by block number) ole carbon dioxide AR V Underwater Bread avy Experimental Div 2-15. The purpose of 02 absorbents which to determine which	HP SODASORB Draeger LAR V UBA NAVSEA TA 82-15 NEDU Test Plan 83-22 (CO <sub>2</sub> ) absorbents were athing Apparatus (UBA) ving Unit in accordance of the task was to had been subjected to absorbents could be		
<ol> <li>DISTRIBUTION STATEMENT (of the abstract onto a state of the abstract on the abstract of the abstract on the abstract of the abstr</li></ol>	ered in Block 20, if different fro ry and identify by block number) frozen AGASORB DIVEASORB DIVEASORB DRAEGERSORB (UBA) PROTOSORB ry and identify by block number) ole carbon dioxide AR V Underwater Brea avy Experimental Div 2-15. The purpose 02 absorbents which to determine which ivers after storage	HP SODASORB Draeger LAR V UBA NAVSEA TA 82-15 NEDU Test Plan 83-22 (CO <sub>2</sub> ) absorbents were athing Apparatus (UBA) ving Unit in accordance of the task was to had been subjected to absorbents could be		

SECURITY CLASSIFICATION OF THIS PAGE (When Data Entered)

UNCLASSIFIED

SECURITY CLASSIFICATION OF THIS PAGE (When Data Entered)

CO<sub>2</sub> absorbent canister duration tests were conducted using a hyperbaric breathing simulator at a depth of 25 feet of sea water (FSW) at a ventilation rate of 23 to 50 liters per minute and at water temperatures of 29°, 35° and 40°F. The performances of the absorbents which were frozen prior to the test were compared to the performances of absorbents stored at room temperature, tested under the same conditions.

The results of unmanned performance testing revealed that subjecting absorbent material to freezing temperatures prior to use did not substantially effect canister duration times in four of the five brands tested. Of the five, only PROTOSORB showed marked performance degradation as a result of freezing. The relative ranking, from the longest to the shortest frozen canister duration time, revealed AGASORB as the best performer. Frozen DRAEGERSORB and PROTOSORB had similar duration times, followed by HP SODASORB and finally DIVEASORB which displayed the poorest performance.

# Table of Contents

			Page	ê	
Repor	t Do	cumentation Page	ii		
Table	of	Contents	iv		
Abstr	act.		vii		
<u>Secti</u>	on	and the second			
Ι.	INT	RODUCTION	1		
II.	EQU	IPMENT			
			123		
	Α.	Draeger LAR V UBA			
	в.	CO2 Asborbents			
	с.	Test Equipment	3		
III.	TES	T PROCEDURE			
	Α.	Test Plan	3		
	в.	Controlled Parameters			
	c.	Measured Parameters			
	D.	Computed Parameters			
	Ε.	Data Plotted			
IV.	RES	ULTS CONTRACTOR OF THE CONTRAC			
	Α.	Frozen CO2 Absorbent Canister Duration Tests	5		
	в.	Comparative Results	6		
٧.	DIS	CUSSION	6		
VI.	CON	ICLUSIONS	8		
VII.	REF	ERENCES	8		
APPEN	DIXE	<u>15</u>			
	Α.	List of Manufacturer Addresses	A-1		
	в.	Absorbent Material Specification	B-1		
	c.	Test Equipment			
	D.	Test Plan			
	Е.	Canister Duration Data (Figures 3 thru 12)	E-1	thru	E-7
	F.	Canister Outlet CO <sub>2</sub> Level vs Time (Figures 13 thru 27).	F-1	thru	F-9
	G.	Canister Bed Temperature vs Time (Figures 28 thru 43)	G-1	thru	G-10
FIGU	RES				
		1 D III III III D IIII Colombia	2		
		gure 1 - Draeger LAR V UBA Functional Schematic			
	F18	ure 2 - Test Set Up	-		

# Glossary

AG	AGASORB
BPM	breaths per minute
Canister Breakthrough	point at which CO <sub>2</sub> concentration in the inhaled gas reached 0.50 percent surface equivalent value (SEV)
°C	temperature degrees centigrade
CmH <sub>2</sub> 0	centimeters of water pressure
co <sub>2</sub>	carbon dioxide gas
DS	DRAEGERSORB
DV	DIVEASORB
EDF	Experimental Diving Facility Hyperbaric Chamber Complex
°F	temperature degrees Fahrenheit
FSW	feet-of-seawater
HP SODASORB	high-performance SODASORB
kg•m/L	kilogram-meters per liter (respiratory work)
ltv	the liter-tidal volume of air breathed in and out of the lungs during normal respiration
lpm	liters per minute (flow rate)
NAVSEA	Naval Sea Systems Command
NEDU	Navy Experimental Diving Unit
0 <sub>2</sub>	oxygen gas
ΔΡ	pressure differential (cmH <sub>2</sub> 0)
PR	PROTOSORB
psid	pounds per square inch differential
psig	pounds per square inch gauge
RMV	respiratory-minute-volume in liters-per-minute

# Glossary (continued)

SCUBA	self-contained underwater breathing apparatus
SEV	surface equivalent value
SI	System International (units of measure)
TEMP	temperature
Texp	Construction of the second of
Tin	inspired gas temperature
UBA	underwater breathing apparatus
U/W	underwater

SI Unit Conversion Table

To Convert From	To	Multiply By
Kg•m/L	joule per liter (J/L)	9.807
psi	kilopascal (kPa)	6.895
°C	kelvin (K)	°K = °C + 273.15
°F	kelvin (K)	°K = (°F + 459.67)/1.8
FSW	meters of seawater (MSW)	0.305
FSW	kilopascal (kPa)	3.065

vi

#### Abstract

Five commercially available carbon dioxide  $(CO_2)$  absorbents were evaluated using the Draeger LAR V Underwater Breathing Apparatus (UBA) in the unmanned mode by the Navy Experimental Diving Unit in accordance with NAVSEA Task Assignment 82-15. The purpose of the task was to provide performance data on  $CO_2$  absorbents which had been subjected to low temperatures prior to use to determine which absorbents could be safely utilized by military divers after storage in sub-freezing environments.

CO<sub>2</sub> absorbent canister duration tests were conducted using a hyperbaric breathing simulator at a depth of 25 feet of sea water (FSW) at a ventilation rate of 23 to 50 liters per minute and at water temperatures of 29°, 35° and 40°F. The performances of the absorbents which were frozen prior to the test were compared to the performances of absorbents stored at room temperature, tested under the same conditions.

The results of unmanned performance testing revealed that subjecting absorbent material to freezing temperatures prior to use did not substantially effect canister duration times in four of the five brands tested. Of the five, only PROTOSORB showed marked performance degradation as a result of freezing. The relative ranking, from the longest to the shortest frozen canister duration time, revealed AGASORB as the best performer. Frozen DRAEGERSORB and PROTOSORB had similar duration times, followed by HP SODASORB and finally DIVEASORB which displayed the poorest performance.

KEY WORDS:

breathing machine canister duration carbon dioxide absorbent oxygen underwater breathing apparatus (UBA) frozen AGASORB DIVEASORB DRAEGERSORB PROTOSORB HP SODASORB Draeger LAR V UBA NAVSEA TA 82-15 NEDU Test Plan 83-22

#### I. INTRODUCTION

NAVSEA Task Assignment 82-15 directed NEDU to conduct an investigation to determine degradation of  $CO_2$  absorbents when exposed to low temperatures prior to use in a UBA. The W.R. Grace SODASORB Manual specifies that SODASORB which has been exposed to sub-freezing temperatures should be discarded. However, as the possibility exists that HP SODASORB or other  $CO_2$  absorbents could be stored by military divers in a below-freezing environment, this evaluation of various absorbents was conducted.

The moisture content of those commercially available  $CO_2$  absorbents which are the subject of this report range from as low as 11.7% (DRAEGERSORB) to as high as 20.1% (DIVEASORB). When water in a  $CO_2$  absorbent is frozen, it will expand, possibly fragmenting the absorbent granules. A resulting increase in absorbent surface area would, in theory, increase  $CO_2$  scrubbing effectiveness. However, because the porosity of the absorbent is strictly controlled during production, a change in porosity as a result of freezing might decrease  $CO_2$  absorbent effectiveness.

Five commercially available absorbents were tested unmanned in the Draeger LAR V UBA in the NEDU Experimental Diving Facility (EDF). Each material (HP SODASORB, DIVEASORB, AGASORB, PROTOSORB and DRAEGERSORB) was tested to determine the maximum duration of the CO<sub>2</sub> absorbent at a depth of 25 FSW at water temperatures of 29°, 35° and 40°F and a ventilation rate of 23 and 50 liters per minute. Manufacturer's addresses are contained in APPENDIX A. Performance of the absorbents frozen prior to the test were compared to the performance of unfrozen absorbents stored at room temperature, tested under the same conditions.

#### II. EQUIPMENT

#### A. Draeger LAR V UBA

1. Functional Description. The functional description of the Draeger LAR V UBA is illustrated in Figure 1. From the oxygen  $(0_2)$  cylinder (1), high-pressure  $0_2$  passes through the cylinder on/off valve (2) to the pressure reducing regulator (3) where the high-pressure gas is reduced to a working pressure of 66 psig over-bottom setting, then piped to the demand regulator (4) which is adjustable from 10 to 30 cmH<sub>2</sub>O cracking pressure. High-pressure gas is also piped to the 0 to 300 kp/cm<sup>2</sup> (0 to 4410 psig) pressure gauge located on top of the equipment case housing. The demand regulator, secured to the equipment case housing and fitted to the breathing bag (5), functions each time the bag is emptied on inhalation. The inhalation check valve (6) opens on inhalation and the diver receives gas from the breathing bag. If not enough gas is available, the demand valve actuates, adding more oxygen to the system. As the diver exhales, the exhalation check valve (7) opens, the inhalation check valve closes and the exhaled gas flows through the exhalation hose (8) to the CO2 scrubber; it is then filtered through the CO2 scrubber (9) with the next inhalation. During descent, or to purge the unit, the diver merely depresses the demand bypass valve in the front center of the case housing.

Contraction and the second second

in the second second

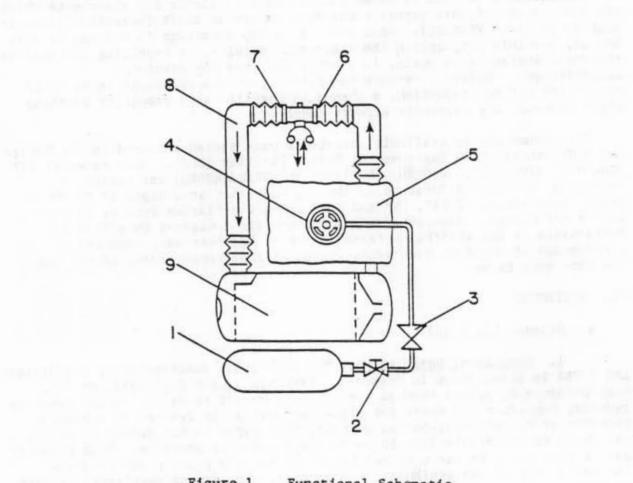


Figure 1. Functional Schematic 

2

2. <u>Specifications</u>. Specifications for the Draeger LAR V UBA are provided below:

Dimensions: 11.8 in. x 16.7 in. x 6.7 in. Weight: 24.2 lbs. O<sub>2</sub> cylinder capacity: 10.6 ft<sup>3</sup> @ 3000 psig CO<sub>2</sub> canister capacity: 5.0 lbs. CO<sub>2</sub> canister material: fiberglass Harness design: front mounted, neck and waist straps Breathing bag volume: 6 liters O<sub>2</sub> supply pressure gauge: mounted on top of case Manual O<sub>2</sub> bypass valve: front mounted on case Oxygen add system type: demand valve, automatically actuated

B. <u>CO2 Absorbents</u>. Appendix B provides CO<sub>2</sub> absorbent specifications.

C. <u>Test Equipment</u>. Appendix C lists the test equipment illustrated in Figure 2.

III. TEST PROCEDURE

A. <u>Test Plan</u>. Appendix D provides the test plan. The CO<sub>2</sub> absorbent canister was packed and placed in a freezer at 20°F for 24 hours prior to each test. The LAR V was then quickly submerged in the thermally controlled wetbox (ark) in EDF Chamber C. The time from removing the frozen canister from the freezer to commencing the test was a maximum of 15 minutes. A breathing machine was used to simulate diver respiration while EDF Chamber C was used to maintain diver depth.

B. <u>Controlled Parameters</u>. Canister duration controlled parameters included the following:

1. Standardized  $CO_2$  add rates and exhaled gas temperatures were controlled as set forth in NEDU Report 3-81 (reference 1).

2. Water TEMP: 29°, 35° and 40°F.

3. Depth: 25 FSW.

LAR V breathing gas: pure 02.

5. 02 supply pressure: 1000 psig.

6. Relative humidity of exhaled gas: 90 (±2)%.

7. Canister packing density: canister duration in any UBA is sensitive to how the absorbent is packed. Consequently, great care was taken to assure conformity of canister packing at ±4 ounces in order to achieve consistent results.

3

4

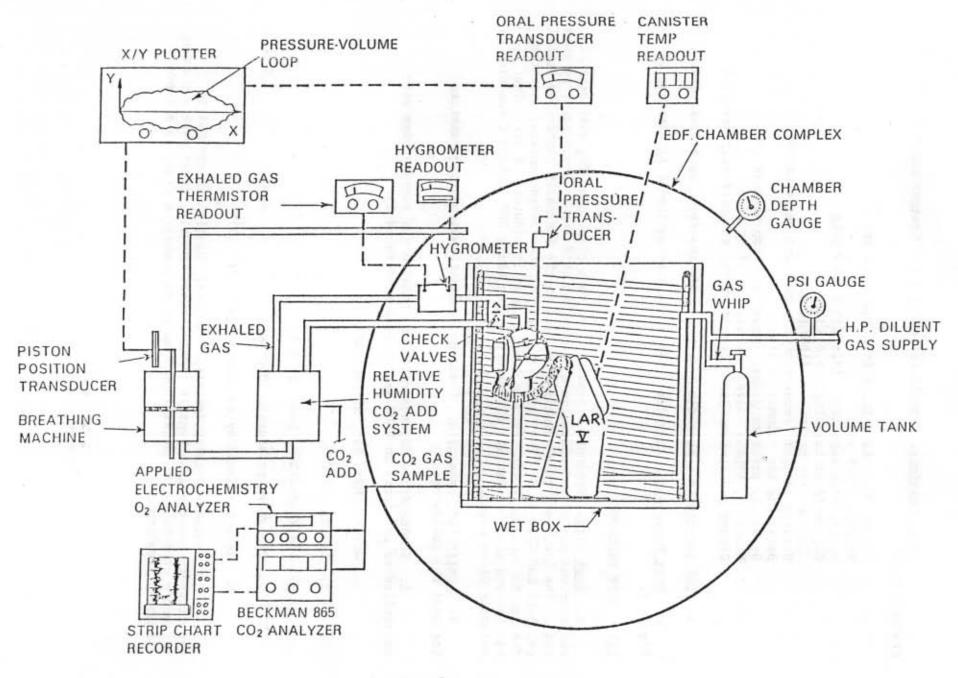


FIGURE 2- TEST SETUP

 Brands of absorbent material: HP SODASORB, DIVEASORB, AGASORB, PROTOSORB and DRAEGERSORB.

9. Canister temperature: canisters packed with CO<sub>2</sub> absorbent were frozen for 24 hours in a freezer set at 20°F.

# C. <u>Measured Parameters</u>

1. CO2 (% SEV) levels at absorbent canister inlet and outlet.

2. Canister bed temperature (3 ea) in °F. Location of canister bed thermistors is provided in Appendix G, Figure 43.

D. <u>Computed Parameter</u>. Exhaled gas TEMP was calculated and controlled as a function of water temperature based on the standardized procedure set forth in NEDU Report 3-81 (reference 1).

### E. Data Plotted

1. The following plots were developed from data obtained:

a. Times at which  $CO_2$  levels (% SEV) reach 0.5 and 0.9% SEV  $CO_2$  vs. all water temperatures under each test condition, provided as Appendix E (Figures 3 through 12).

b. Canister outlet CO<sub>2</sub> levels (% SEV) vs. time (hours), provided as Appendix F (Figures 13 through 27).

c. Canister bed temperature (°F) from three locations vs. time (hours), provided as Appendix G (Figures 28 through 42).

2. Two tests at each water temperature with each  $CO_2$  absorbent was conducted with absorbents frozen prior to use, plotting the various data listed above. Five  $CO_2$  absorbents tested at three water temperatures resulted in a total of 30 unmanned test dives with the Draeger LAR V UBA using the frozen absorbents. Results are provided in mean times which represent the average of two tests conducted.

#### IV. RESULTS

A. <u>Frozen CO2 Absorbent Canister Duration Tests</u>. Tables 1 and 2 and Appendix E (Figures 3 through 12) compare frozen and non-frozen canister duration test results for the same test conditions at each temperature tested. The following is a summary of results:

1. HP SODASORB: frozen canister performance was comparable to the performance of non-frozen canisters.

2. DIVEASORB: frozen canister performance was comparable to the performance of non-frozen canisters. DIVEASORB provided the shortest duration times of all the  $CO_2$  absorbents tested, frozen or non-frozen.

3. AGASORB: frozen canister performance was slightly better than the performance of non-frozen canisters. AGASORB provided the longest duration times of all CO<sub>2</sub> absorbents tested.

4. PROTOSORB: freezing notably degraded canister performance, particularly at the 35° and 40°F test temperatures. It should be noted, however, that at the same test temperatures, PROTOSORB's "degraded" duration times were twice as long as DIVEASORB's best duration times.

5. DRAEGERSORB: frozen canister performance was comparable to non-frozen canister performance at 35°F, somewhat degraded at 40°F, and notably improved at the 29°F test temperature.

B. <u>Comparative Results</u>. A relative comparison of the five tested CO<sub>2</sub> absorbents was conducted. By comparing all the frozen canister duration time test results, the following relative ranking, from the longest to the shortest duration, was derived by computing mean time for each absorbent at all temperatures, and by ranking each absorbent at each temperature and averaging the rank.

- 1. AGASORB
- 2. DRAEGERSORB
- 3. PROTOSORB
- 4. HP SODASORB
- 5. DIVEASORB

Previous unmanned testing of the five CO<sub>2</sub> absorbents discussed herein in the Draeger LAR V UBA reported by reference 2 provided closely comparable non-frozen canister duration times and the same canister duration performance rankings, except that PROTOSORB outperformed DRAEGERSORB in the previous non-frozen testing.

# V. DISCUSSION

Tables 1 and 2 verify that, except for PROTOSORB, subjecting CO<sub>2</sub> absorbent materials to 20°F temperatures for 24 hours did not detrimentally affect canister duration times.

The most notable exceptions occurred during PROTOSORB testing at 35° and 40°F. One of the PROTOSORB frozen canister duration times decreased by 40 minutes (e.g., a frozen canister time of 106 minutes vice the non-frozen canister time of 146 minutes at 40°F, 0.5% SEV  $CO_2$ ). Additionally, at 29°F DRAEGERSORB lasted 32 minutes longer (to 0.5% SEV  $CO_2$ ) when the canister was frozen. For absorbents other than PROTOSORB and DRAEGERSORB, variations in frozen canister and non-frozen canister duration times were generally 20 minutes or less, except for HP SODASORB at 35°F (to 0.5% SEV  $CO_2$ ) which lasted 26 minutes longer when the canister was frozen.

# Table 1

Mean Time to 0.5% SEV CO2 (min)						
Absorbent	29		Temperature 35		40	
	Frozen	Non-Frozen	Frozen	Non-Frozen	Frozen	Non-Frozen
HP SODASORB	55	61	91	65	95	107
DIVEASORB	28	32	52	63	57	58
AGASORB	108	112	145	127	159	150
PROTOSORB	71	88	117	153	106	146
DRAEGERSORB	83	51	105	108	105	127

# LAR V Canister Duration Times for Frozen and Non-Frozen Canisters to 0.5% SEV CO<sub>2</sub>

# Table 2

LAR V Canister Duration Times for Frozen and Non-Frozen Canisters to 0.9% SEV CO<sub>2</sub>

		Mean	Time to	0.9% SEV CO2	(min)	
Absorbent	29		Temperature 35		40	
	Frozen	Non-Frozen	Frozen	Non-Frozen	Frozen	Non-Frozen
HP SODASORB	73	81	113	107	130	127
DIVEASORB	39	41	66	78	75	76
AGASORB	131	138	167	148	178	176
PROTOSORB	92	110	137	178	126	164
DRAEGERSORB	113	72	131	132	137	*

\* Tests not completed

<u>NOTE</u>: Mean canister duration times represent the average of two tests conducted under identical conditions where canister durations were always within 20 minutes of each other.

# VI. CONCLUSIONS

With the exception of PROTOSORB, the performance of frozen and non-frozen canisters for the same  $CO_2$  absorbent were very similar. Although detrimental effects of freezing were evident with PROTOSORB, this absorbent still provided canister duration times as good as or longer than those provided by HP SODASORB. AGASORB performed best, having the longest frozen canister duration times, while DIVEASORB exhibited extremely short durations both frozen and non-frozen.

Based on these results AGASORB, DRAEGERSORB, PROTOSORB and HP SODASORB display acceptable performance when used after being frozen at 20°F for 24 hours.

# VII. REFERENCES

1. Standardized NEDU Unmanned UBA Test Procedures and Performance Goals; NEDU Report 3-81, J. R. Middleton and E. D. Thalmann.

2. Unmanned Evaluation of Six Carbon Dioxide Absorbents with the Draeger LAR V UBA; NEDU Report 4-85, J. R. Middleton and J. S. Keith.

3. NEDU Test Plan 83-22.

# APPENDIX A

#### LIST OF MANUFACTURER ADDRESSES

## Absorbent: AGASORB

- Manufacturer: MP United Drug Co., Ltd. Mill End Thaxted Essex CM6 2LT Tel: Thaxted (0371) 830676 Telex: 817133 MPUDCO G
- Distributor: AGA SPIRO AB S-181 81 Lidingo, Sweden Tel 08-731-1211

### Absorbent: PROTOSORB

- Manufacturer: MP United Drug Co., Ltd. Mill End Thaxted Essex CM6 2LT Tel: Thaxted (0371) 830676 Telex: 817133 MPUDC0 G
- Distributor: SIEBE Gorman & Co. LTD, UK

# Absorbent: DRAEGERSORB

Manufacturer: Draegerwerk AG Lubeck Diving Technics POSTFACH 1339 Moislinger Allee 53/45 Lubeck 24 Federal Republic of Germany

Absorbent: HP SODASORB

Manufacturer: W.R. Grace & Co. 5225 Phillip Lee Drive, SW Atlanta, Georgia 30336

## Absorbent: DIVEASORB

Manufacturer: Allied Healthcare Products, Inc. 1720 Sublette Avenue St. Louis, Missouri 63110 Rubicon Foundation Archive (http://rubicon-foundation.org)

# APPENDIX B

# ABSORBENT MATERIAL SPECIFICATION

 $\mathbf{t}^{*}$ 

A. AGASORB

Sodalime Non-indicating 8-12 Mesh 16.9 - 17.9% Moisture Content

B. PROTOSORB

Sodalime Non-indicating 8-12 Mesh 17.4 - 18.7% Moisture Content

C. DRAEGERSORB

Sodalime With Indicator Medium Grain (approximately 8-12 mesh) 11.7 - 16.9% Moisture Content

D. HP SODASORB

Sodalime Ethyl Violet Indicator 4-8 Mesh 14.3 - 16.2% Moisture Content

E. DIVEASORB

Barilyme Ethyl Violet Indicator 4-8 Mesh 18.2 - 20.1% Moisture Content

100 C 100 C

# 1000000

# CARLAN THE R

# APPENDIX C

#### TEST EQUIPMENT

- 1. Breathing machine.
- 2. VALIDYNE DP-15 pressure transducer w/1..00 psid diaphragm (oral pressure).
- 3. T&E arc.
- EDF cooling system to control water temperature during canister duration tests.
- 5. MFE Model 715M X-Y plotter.
- 6. VALIDYNE CD-19 transducer readout.
- External 02 pressure gauge.
- 8. Chamber depth gauge.
- 9. Test UBA: Draeger LAR V.
- 10. Sodalimes (AGASORB, HP SODASORB, PROTOSORB, DIVEASORB, DRAEGERSORB).
- 11. Breathing machine/piston position transducer/CO2 and humidity-add system.
- 12. Relative humidity sensor.
- 13. Strip chart recorder.
- 14. Thermistor for inhaled gas temperature.
- 15. DIGITEC HT-5820 thermistor readouts.
- 16. BECKMAN 865 infrared analyzers for monitoring CO2 out of the scrubber.
- 17. HEWLETT-PACKARD Model HP 1000 computer system.
- 18. Freezer to pre-chill canisters and CO2 absorbents.
- 19. Thermistor for monitoring arc water temperatures.
- 20. Thermistors for monitoring canister bed temperatures (3 ea).

	100 April 100 Ap	
	Chevrolity States of the State	
•		
8		

### APPENDIX D

# TEST PLAN

- Fill LAR V canister with HP SODASORB and place in freezer set at 20°F for 24 hours before testing.
- Insure that LAR V UBA is set up to factory specifications and is working properly. Then quickly (within 15 minutes) place frozen HP SODASORB canister in UBA and connect UBA to unmanned test facility.
- 3. Chamber is on surface.
- 4. Calibrate transducers and CO2 analyzers.
- 5. Open make-up supply valve to test UBA.
- 6. Water temperature: 29°F.
- 7. Start humidity add system.
- 8. Pressurize chamber to 25 FSW.
- Start CO<sub>2</sub> add and maintain following procedure until 0.9% SEV CO<sub>2</sub> is reached:

4 minutes at 0.9 lpm CO<sub>2</sub> add/2.0l tidal volume and 11.5 BPM 6 minutes at 2.0 lpm CO<sub>2</sub> add/2.0l tidal volume and 25 BPM

- 10. Take data every 10 seconds until breakthrough.
- 11. Repeat steps 1 through 10 at 35° and 40°F respectively.
- Repeat steps 1 through 11 using PROTOSORB, AGASORB, DRAEGERSORB and DIVEASORB.

#### CARS THEFT

- - And the second se

#### APPENDIX E

# CANISTER DURATION DATA

Times at which  $CO_2$  levels (% SEV) reach 0.5 and 0.9% SEV  $CO_2$  vs. all water temperatures under each test condition. A comparison of both frozen and non-frozen canister duration test results for each absorbent is contained in this appendix.

\*

KEY:

Figure 3: HP SODASORB (.5% SEV CO2)

Figure 4: DIVEASORB (.5% SEV CO2)

Figure 5: AGASORB (.5% SEV CO<sub>2</sub>)

Figure 6: PROTOSORB (.5% SEV CO2)

Figure 7: DRAEGERSORB (.5% SEV CO2)

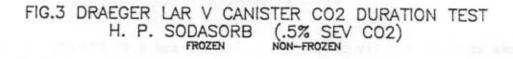
Figure 8: HP SODASORB (.9% SEV CO2)

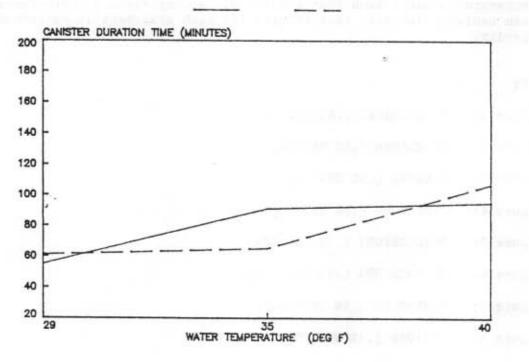
Figure 9: DIVEASORB (.9% SEV CO2)

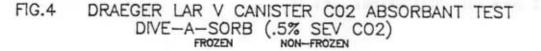
Figure 10: AGASORB (.9% SEV CO2)

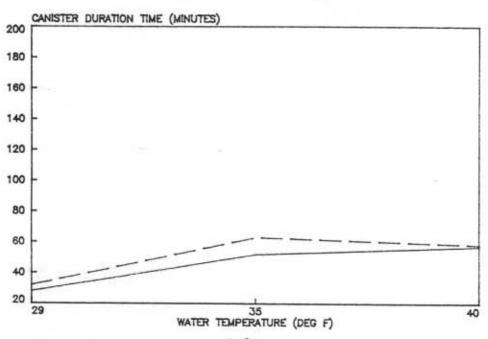
Figure 11: PROTOSORB (.9% SEV CO2)

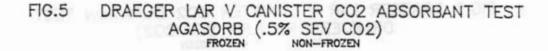
Figure 12: DRAEGERSORB (.9% SEV CO2)

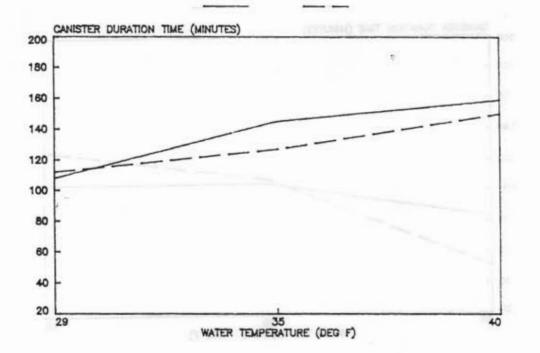


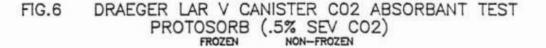


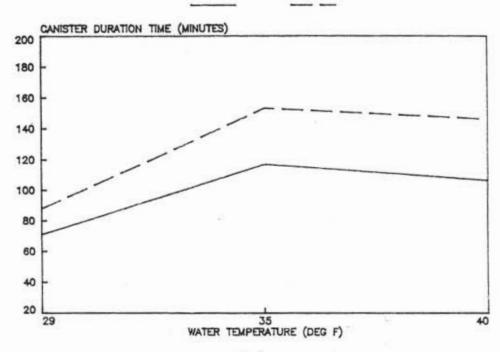












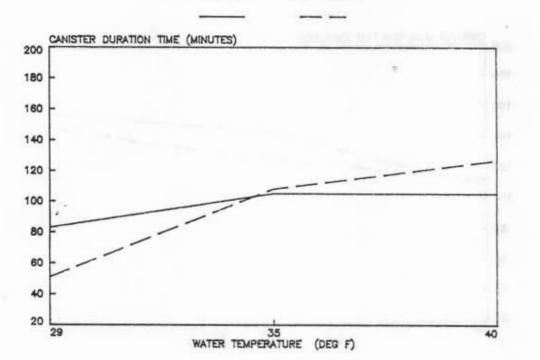
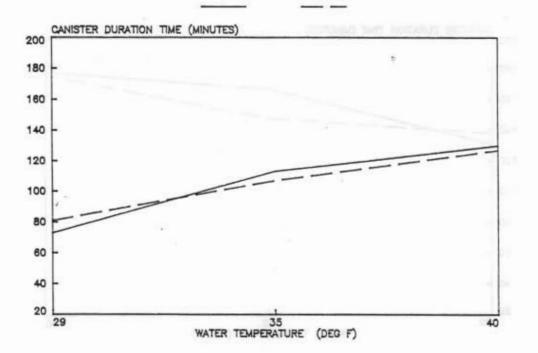
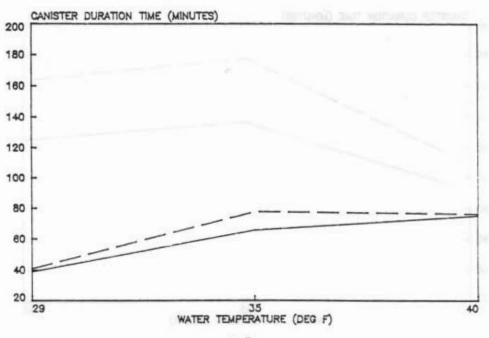


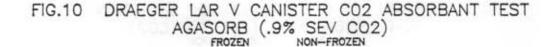
FIG.7 DRAEGER LAR V CANISTER CO2 DURATION TEST DRAEGERSORB (.5% SEV CO2) FROZEN NON-FROZEN

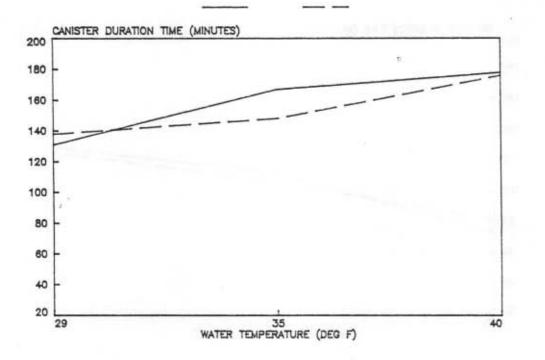
FIG.8 DRAEGER LAR V CANISTER CO2 DURATION TEST H. P. SODASORB (.9% SEV CO2) FROZEN NON-FROZEN

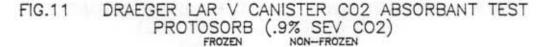


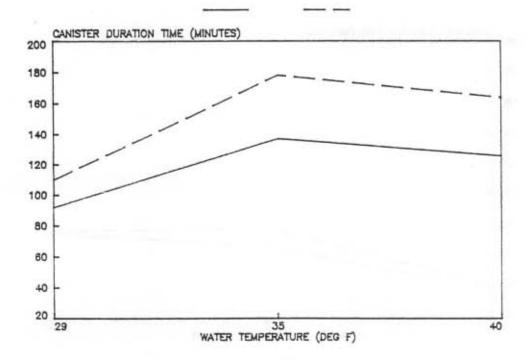




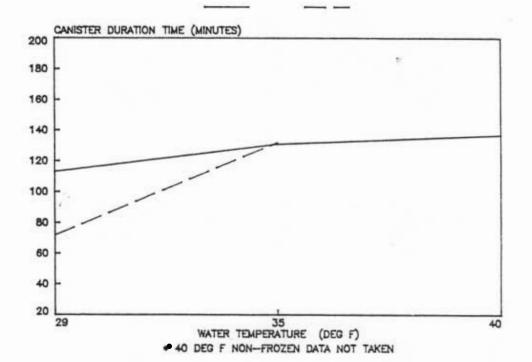












# FIG.12 DRAEGER LAR V CANISTER CO2 DURATION TEST DRAEGERSORB (.9% SEV CO2) FROZEN NON-FROZEN

Rubicon Foundation Archive (http://rubicon-foundation.org)

5

# APPENDIX F

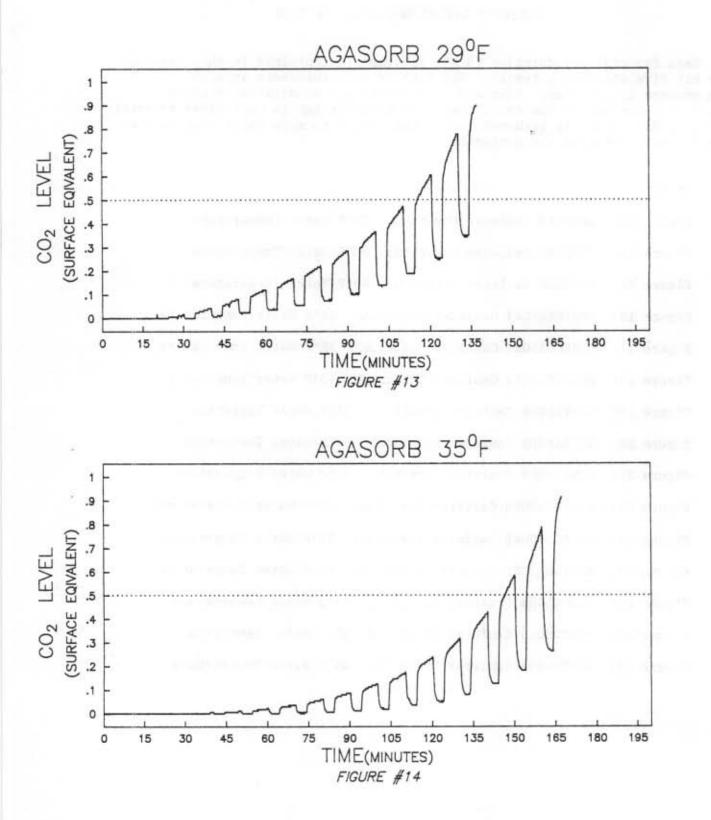
# CANISTER OUTLET CO2 LEVEL VS TIME

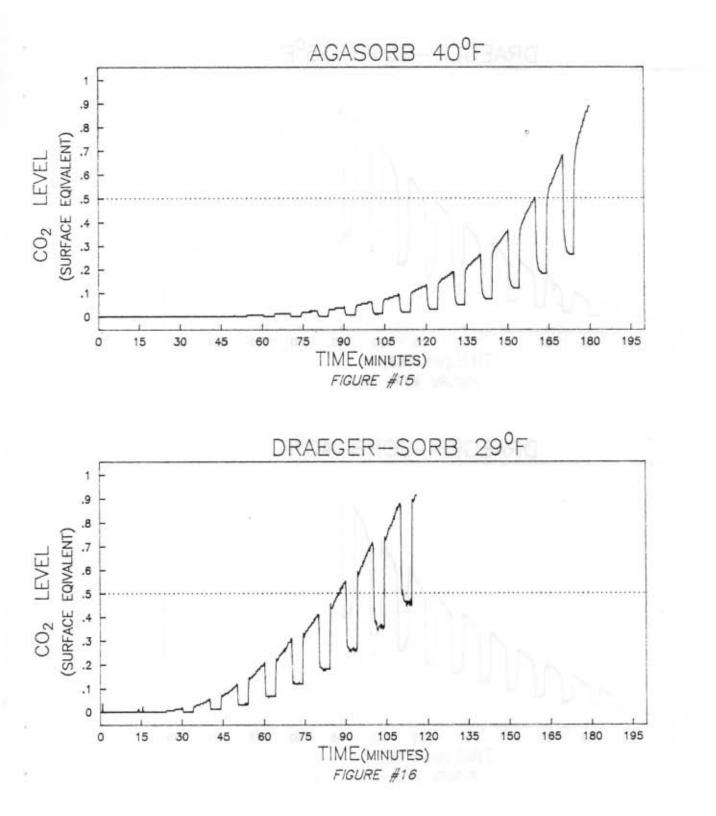
Data for canister duration (% SEV vs time) is contained in this appendix for all five absorbents tested. One plot of each absorbent at each temperature is included. Test and work cycles are readily observed as continuing throughout the test. Canister breakthrough is considered to occur at 0.50% SEV. Data is gathered beyond this point to more fully examine the operational limits of the equipment.

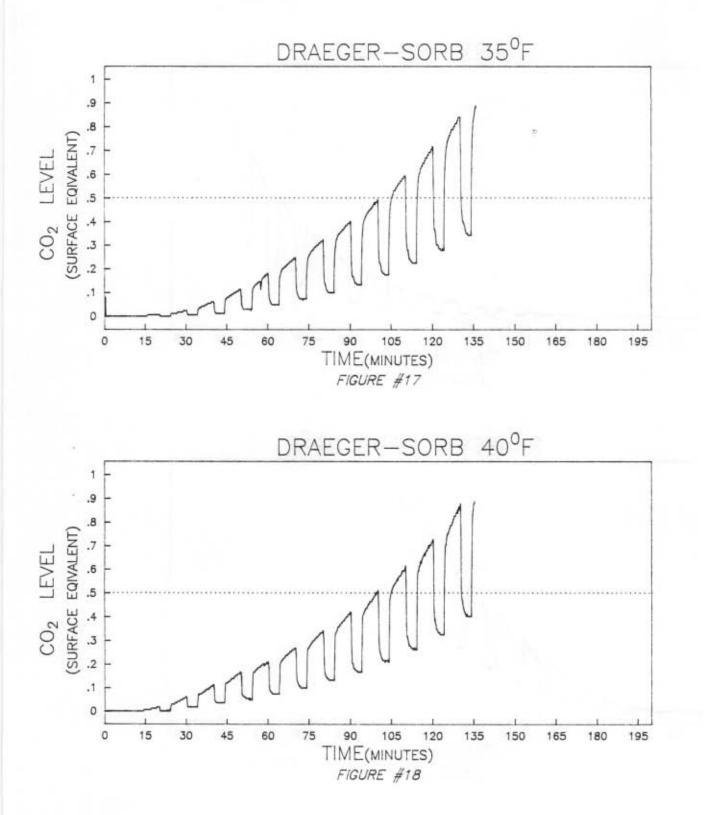
KEY:

Figure 13: AGASORB Canister Duration: 29°F Water Temperature Figure 14: AGASORB Canister Duration: 35°F Water Temperature Figure 15: AGASORB Canister Duration: 40°F Water Temperature Figure 16: DRAEGERSORB Canister Duration: 29°F Water Temperature Figure 17: DRAEGERSORB Canister Duration: 35°F Water Temperature Figure 18: DRAEGERSORB Canister Duration: 40°F Water Temperature Figure 19: DIVEASORB Canister Duration: 29°F Water Temperature Figure 20: DIVEASORB Canister Duration: 35°F Water Temperature Figure 21: DIVEASORB Canister Duration: 35°F Water Temperature Figure 22: HP SODASORB Canister Duration: 29°F Water Temperature Figure 23: HP SODASORB Canister Duration: 35°F Water Temperature Figure 24: HP SODASORB Canister Duration: 40°F Water Temperature Figure 25: PROTOSORB Canister Duration: 29°F Water Temperature Figure 26: PROTOSORB Canister Duration: 35°F Water Temperature Figure 27: PROTOSORB Canister Duration: 35°F Water Temperature Figure 27: PROTOSORB Canister Duration: 40°F Water Temperature

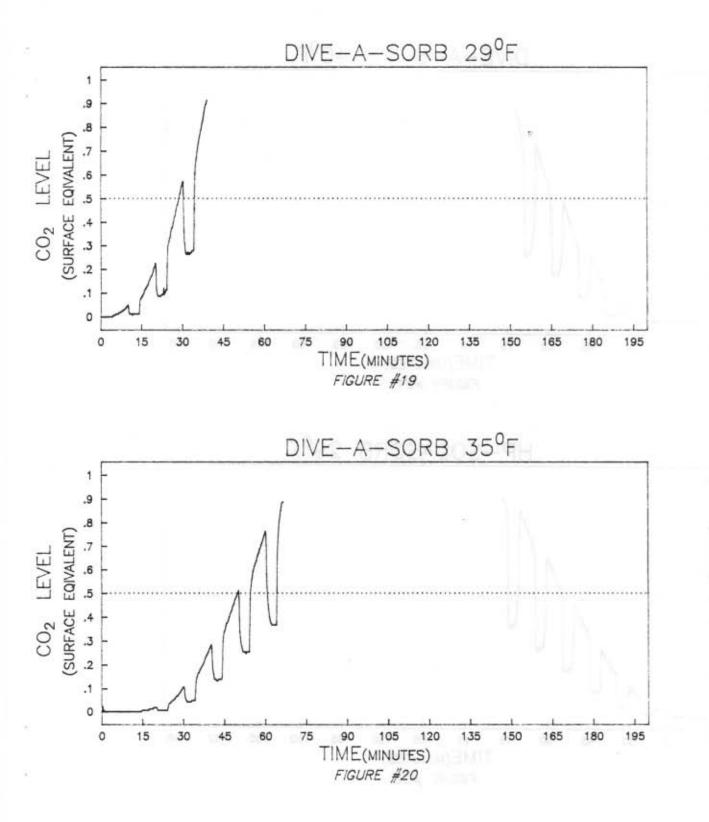
F-1



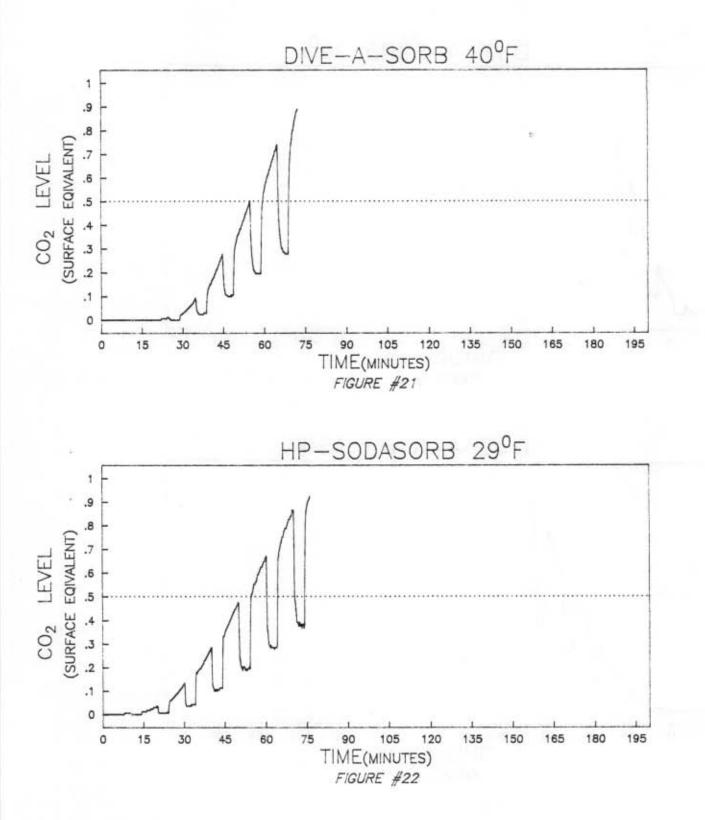


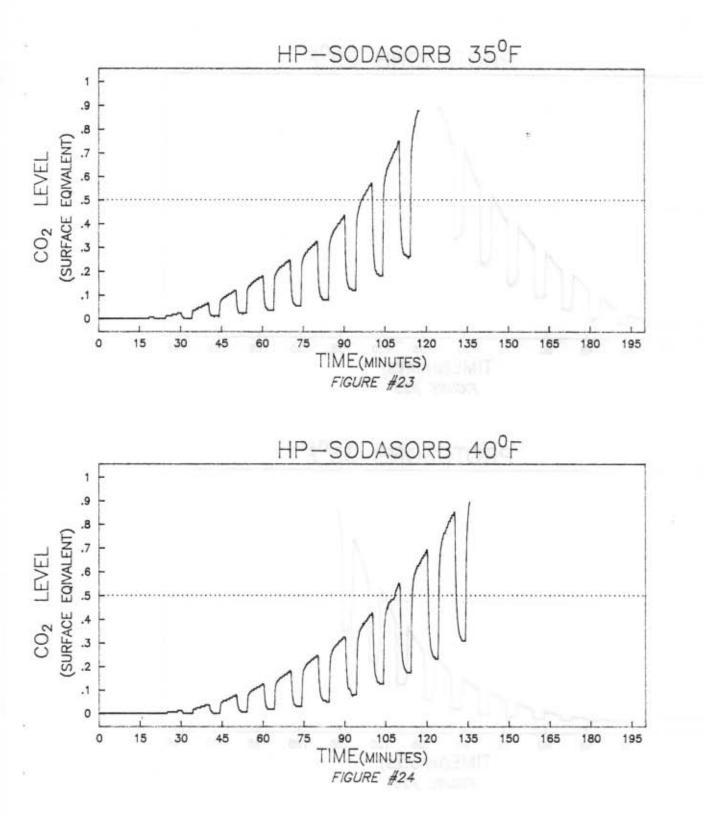


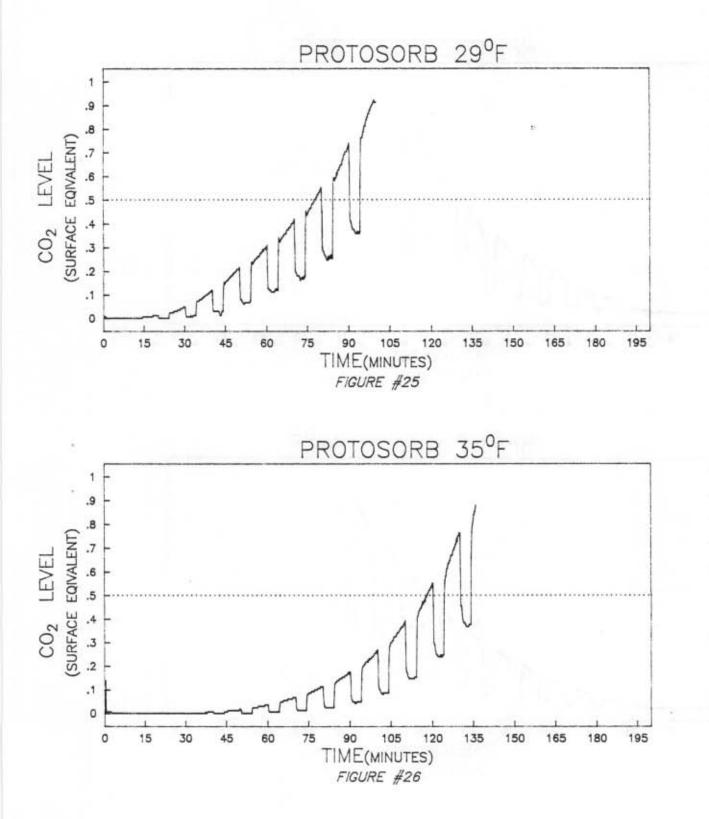
F-4



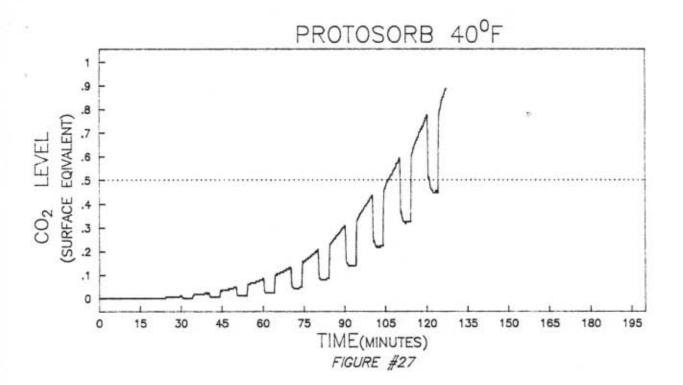
F-5







F-8



SINT SVI 13V3. CO THUTUD 98721 UD

÷

#### APPENDIX G

#### CANISTER BED TEMPERATURE VS TIME

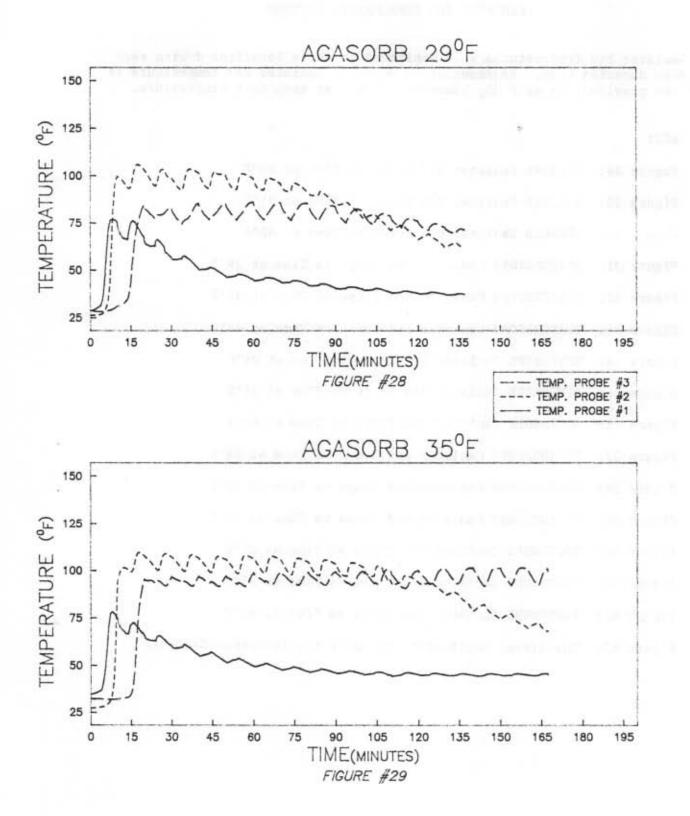
t)

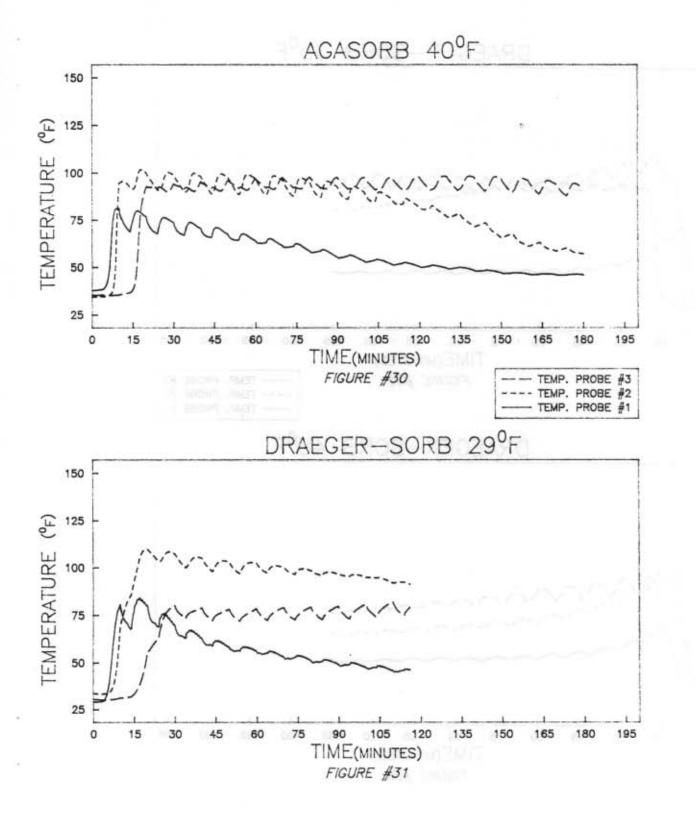
Canister bed temperatures were monitored in three locations during each canister duration test. Representative plots of canister bed temperature vs time are provided for each  $CO_2$  absorbent tested at each test temperature.

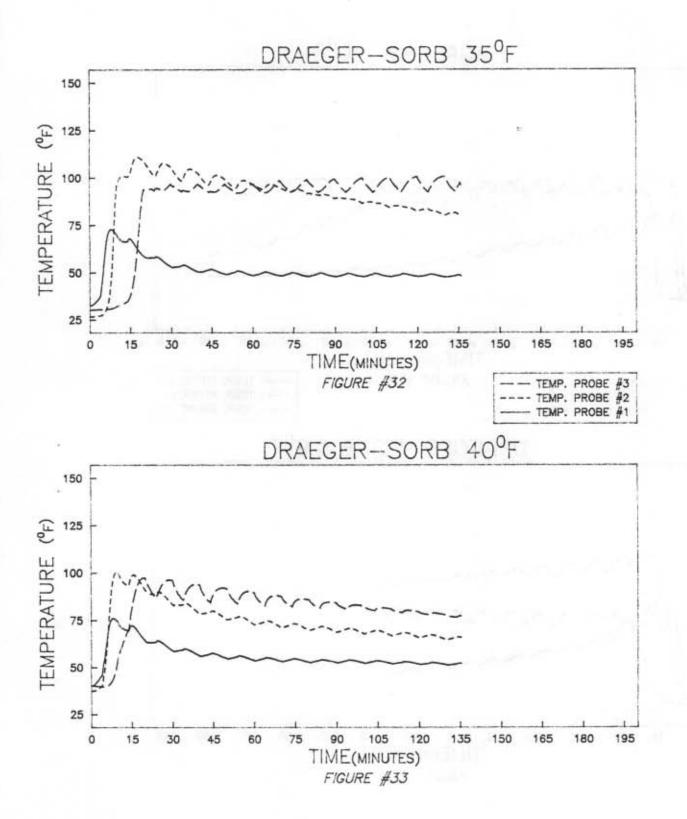
KEY:

Figure 28:	AGASORB Canister Bed Temps vs Time at 29°F
Figure 29:	AGASORB Canister Bed Temps vs Time at 35°F
Figure 30:	AGASORB Canister Bed Temps vs Time at 40°F
Figure 31:	DRAEGERSORB Canister Bed Temps vs Time at 29°F
Figure 32:	DRAEGERSORB Canister Bed Temps vs Time at 35°F
Figure 33:	DRAEGERSORB Canister Bed Temps vs Time at 40°F
Figure 34:	DIVEASORB Canister Bed Temps vs Time at 29°F
Figure 35:	DIVEASORB Canister Bed Temps vs Time at 35°F
Figure 36:	DIVEASORB Canister Bed Temps vs Time at 40°F
Figure 37:	HP SODASORB Canister Bed Temps vs Time at 29°F
Figure 38:	HP SODASORB Canister Bed Temps vs Time at 35°F
Figure 39:	HP SODASORB Canister Bed Temps vs Time at 40°F
Figure 40:	PROTOSORB Canister Bed Temps vs Time at 29°F
Figure 41:	PROTOSORB Canister Bed Temps vs Time at 35°F
Figure 42:	PROTOSORB Canister Bed Temps vs Time at 40°F
Figure 43:	Thermister Replacement in LAR V CO2 Absorbent Canister

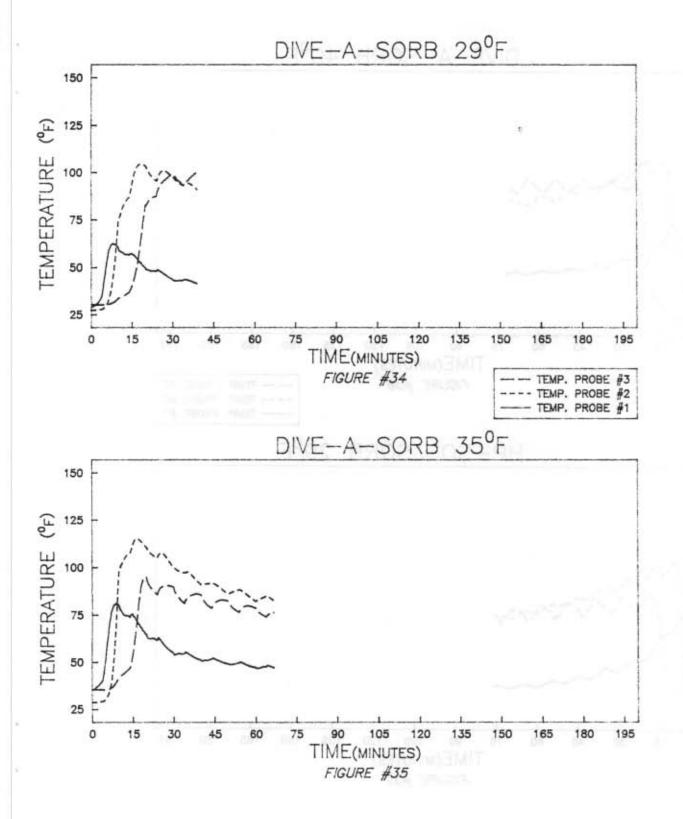
G-1

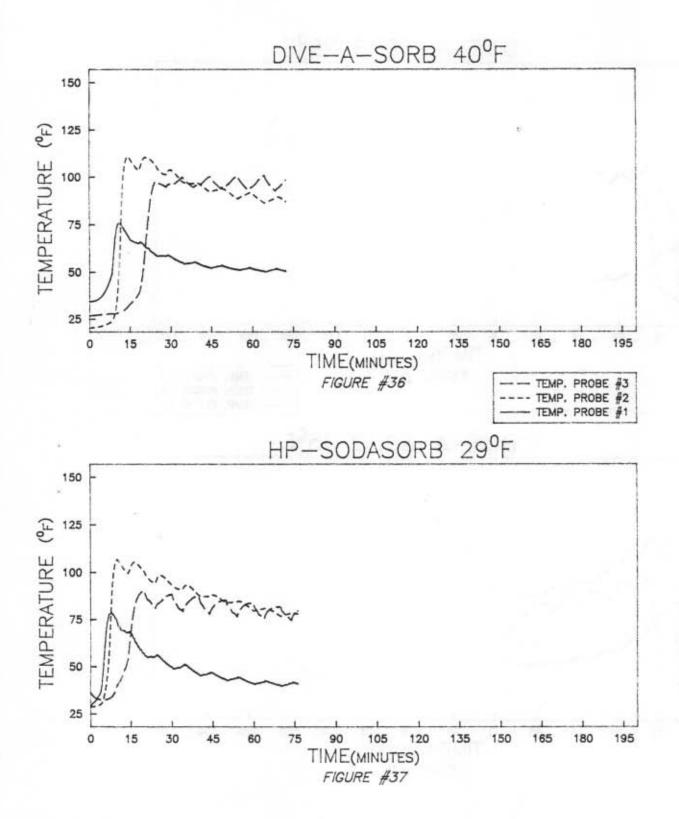


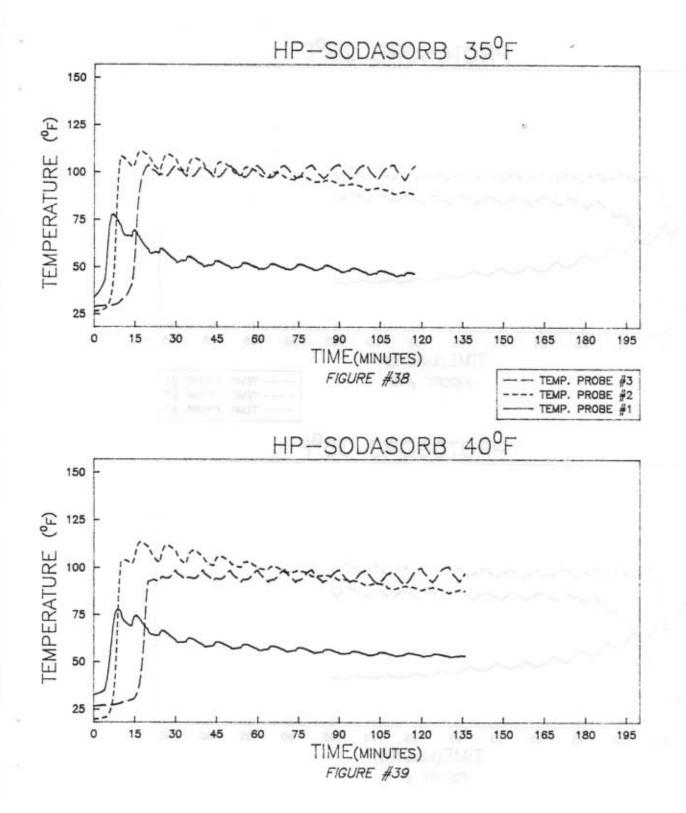


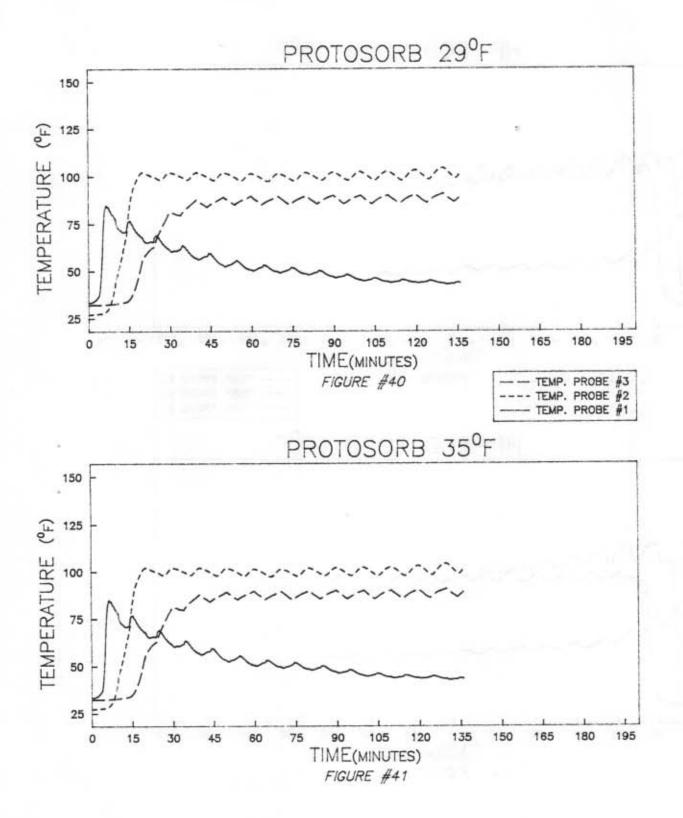


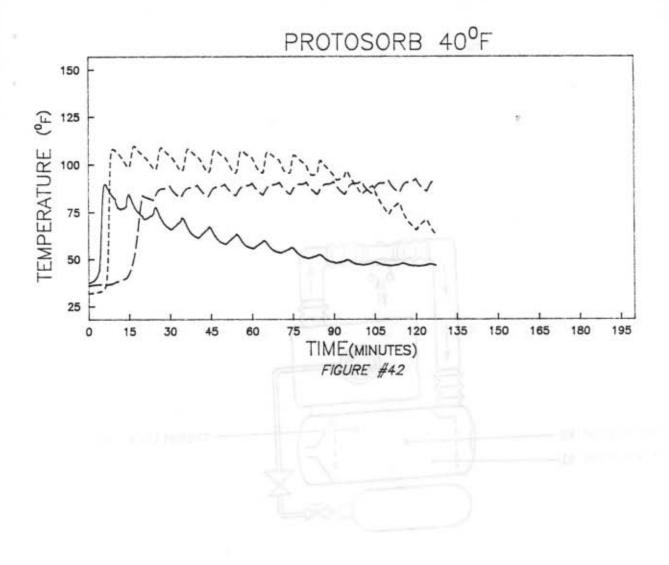
G-4











TRUCK AND AND ADDRESS OF A MARKET

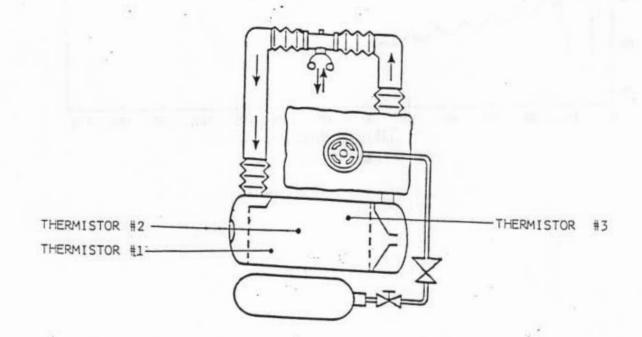


FIGURE 43. THERMISTOR PLACEMENT